

Living in a high-rise block doesn't mean you are any more at risk from fire, but it does mean you need to consider your fire safety and the impact a fire in your home could have on other residents. It is important for your own safety, to understand what to do in the event of a fire, whether it's in your flat or somewhere else in the building. **DID YOU KNOW?** That most high-rise flats are built to delay the spread of fire for up to an hour.





Your building has been designed and built with fire safety in mind.

LIFT ACCESS

Never use the lift when evacuating the building.

The fire may cause a power failure, trapping you inside.

EMERGENCY ACCESS

Never block emergency access to your building.

We need to get as close as possible to the entrance.

FIREFIGHTING EQUIPMENT

Dry or wet riser pipes run internally through the block and are usually painted red. The pipes provide water to higher floors to tackle fires.

It is important that any damage to this equipment is reported as soon as you see it.

DO YOU KNOW YOUR BUILDINGS EVACUATION PLAN?

Your buildings plan will be either:

Full evacuation -

When the alarm sounds, get everyone in your flat out of the building using emergency fire exit routes and stairs (don't use the lift).

Stay put -

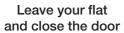
Unless the fire is in your flat or a direct neighbours, keep your front door and windows closed. Tune into local TV or radio and await further instructions from the emergency services.

The fire service will knock your door if they need you to evacuate.

WHAT TO DO IF THE

IN YOURS OR A NEIGHBOURS FLAT





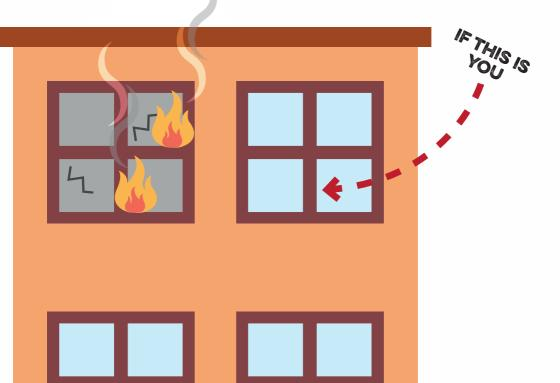


Use the stairs



Never use the lift

Get out, stay out, call 999. Never assume someone has called.



REISAFIRE...

ELSEWHERE IN YOUR BLOCK







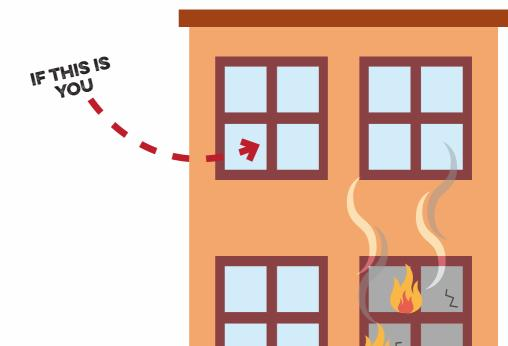
Close your windows and doors

Stay in and tune in to local TV or radio

Stay put unless advised by the fire service

If the fire service need to fully evacuate the building, they will knock on your door.

Uneeded evacuation can obstruct the fire service and delay them putting the fire out.



WE'LL BE THERE



If you can see the fire service already there, then there is no need to call 999.

If every resident in a high-rise block rang 999, our control room would have less time to take calls from other emergencies.

DON'T BE ALARMED

Don't be alarmed by the scale of the fire service's presence.

We need a large amount of resources to get our equipment from the ground up to the floor of the fire and to protect our firefighters.



PROTECT YOUR HOME

- » Fit at least one smoke alarm in your flat
- » Don't fit it in your kitchen or bathroom as this may cause false alarms
- » Test once a week
- » Never take the batteries out
- » Always follow the manufacturers advice





BE PREPARED

- » Keep all exits clear, both communal corridors and in your home
- » Keep door and window keys accessible
- » Prepare a grab bag that you can take if you need to be evacuated
 - Think about prescriptions, documents such as your driving licence and passport, spare keys, a mobile phone, charger and a torch
- » Know how to isolate your flats gas, electric and water supply
- » Get to know your neighbours. Are they young, elderly or vulnerable? They may need assistance in an emergency



- community.firesafety@hantsfire.gov.uk
- hantsfire.gov.uk/yoursafety
- HampshireFireService
- SaferHampshire
- Call service administration on 02380 626751 weekdays 9am 5pm

Other useful contacts:

Hampshire and Isle of Wight Local Resilience Forum

Preparing local residents for times of emergency.

E: HIOWLRF@hants.gov.uk W: hampshireprepared.co.uk

Blue Watch

Information and advice on carbon monoxide and smoke detectors.

T: 0844 808 2435 W: bluewatch.co.uk



Take our FREE online Safe and Sound home safety check today!

www.hantsfire.gov.uk/safeandsound